## Diadem





Body:

White painted (RAL 9003) metal sheet

Translucent acrylic layer + Micro- prizma cover

4...cold white 4000K

Wiring:

LED current driver

ND - not dimmable (standard)

DIM - dimmable 1 -10V DC

DALI - dimmable DALI

Version (body shape)

DIADEM..A - square 600x600 mm

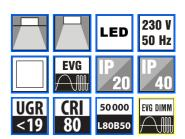
DIADEM..C - rectangle 1200x300 mm

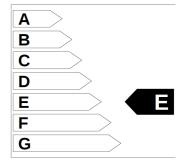
Installation way:

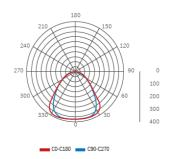
DIADEM - insulation class II, for recessed installation into a raster ceiling 600x600mm or 625x625mm. Using accessories the panels can be also installed as surfaced or recessed into gypsum plasterboard.

## **Accessories:**

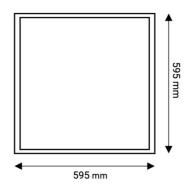
S/M FRAME – a frame for surface installation R/M FRAME –a frame for recessed installation of US into gypsum plasterboard ceiling







DIADEM



	W	K	lm	lm/W
DIADEM 34	34	4000	4080	120
DIADEM 45	45	4000	4500	100



